

Columbia's Chariot is designed to move key personnel around your facility quickly, quietly and efficiently. With PURE ELECTRIC power and an overall width that will fit through most standard doorways, Columbia's Chariot will take you everywhere you need to go!

The Chariot moves 3X faster than normal walking speed, allowing you to cover more ground in less time! Plus, with low center of gravity and increased visibility of stand-up operation, the Chariot is the safest way to move around any indoor or outdoor space.



- 1 Strobe Light
- 2 Custom Branding
- 3 Side Bumpers

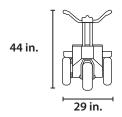


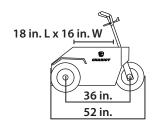
BUILT FOR WORK



Dimensions

Step Height: 5.25 in. Load Bed Height: 24 in. Ground Clearance: 2.5 in.





Performance 12 Volt

Max Speed Forward:	9 MPH
Turning Radius:	Curb to curb - 79 in. Intersecting aisle - 41 in.
Range 1:	Up to 35 miles

Weight & Capacity

Treight a capacity	
Vehicle Weight :	366 lbs.
Rated Capacity 2:	400 lbs.
Towing Capacity:	N/A

Power Train

1 0 11 0 11 0 11 11 11 11	
Motor:	12-Volt DC, series wound, solid copper windings, class H insulation
Horsepower:	0.7 HP @ 750 RPM
Batteries:	Two, 6-volt, 232 amp hour, 122 minute, deep cycle
Charger:	Built-in, micro-processor controlled, fully sealed, 120 VAC
Controller Type:	3-speed, slide-bar switch
Controller Rating:	N/A
Motor Braking Mode:	N/A
Directional Control:	Optional reverse
Drive Unit/Differential:	Heavy-duty chain to drive wheel, 7.4:1 final drive ratio

Body

Passenger Cap	acity:	One
Sea	ating:	Stand-up operation
	Body:	14-gauge powder coated structural steel smooth plate body
Ligh	nting:	Optional head, tail & brake light
Access	ories:	Shin guard: handlebar steering: composite deck board with high-density polyethylene overlay: special strobe light

Chassis


Frame:	Heavy-duty welded steel chassis
Steering:	Handle bar to front fork
Brakes:	4.5" Mechanical drum on drive wheel, automatically engaged upon dismount
Suspension:	N/A
Tires:	4.80" x 8", pneumatic, 6-ply rated, load range C

Features, options, specifications, color availability and model designation are subject to change without notice. Some vehicles are pictured with options that may be available and the subject to change without notice. Some vehicles are pictured with options that may be available as the subject to change without notice. Some vehicles are pictured with options that may be available as the subject to change without notice. Some vehicles are pictured with options that may be available as the subject to change without notice. Some vehicles are pictured with options that may be available as the subject to change without notice. Some vehicles are pictured with options that may be available as the subject to change without notice. Some vehicles are pictured with options that may be available as the subject to change without notice. Some vehicles are pictured with options that may be available as the subject to change without notice. The subject to change without notice are pictured with options are pictured with options are pictured with the subject to change without notice. The subject to change without notice are pictured with the subject to change without notice and the subject to change without notice are pictured with the subject to change without notice are pictured with the subject to change with the subject to change without notice are pictured with the subject to change wiat extra cost or may not be available on some models. Ask your dealer about the availability of options and verify that the vehicle you order includes the equipment you require.

1 Range will vary depending on temperature, grade, payload and driving style. | 2 Rated Capacity Includes personnel, cargo, options and accessories.

All specifications are subject to change without notice.

Columbia Vehicle Group, Inc.







TOMBERLIN